Research on Power Load Data Acquisition and Integrated Transmission Systems in Electric Energy Calculation and Detection

Sanlei Dang¹, Fusheng Wei², Min Wu³, Ruibiao Xie⁴, Jintao Wu^{5*}

^{1,4,5} Metrology Center of Guangdong Power Grid Corporation Guangdong Power Grid New Energy Technology Development Park, No. 9 Meilinhu, Shijiao Town, Qingcheng District, Qingyuan City, 511545, China

^{2,3} Guangdong Power Grid Corporation No. 757 Dongfeng East Road, Yuexiu District, Guangzhou City, Guangdong Province, 510600, China

Abstract

This paper presents the crucial area of power load data acquisition with an integrated transmission system for precise calculation and detection of electric energy. With the advances in technology, management and optimization of energy has become critical for sustainability and economic reasons. Thus, we have targeted the cutting-edge methods for data gathering of power load along with its efficient transmission previously reviewed. We scrutinized the current methods and technologies used in power load data acquisition and identified their limitations along with areas of improvements. We followed advanced sensors and measuring devices for data collection employed an integrated transmission system with up-to-the-minute communication protocols and data processing algorithms. These were experimentally verified to improve the accuracy and reliability of the electric energy calculations. The real-world case studies were included for its practical implementations to provide an insight into its impacts. The results of this study provide a maturing outlook along with valuable analysis for electric energy calculation and detection. The system due to its potential for enhancing the energy management and efficiency can have a real-life and profound significance in sustainable and economic handling of the increasing load of energy.

Keywords: Power Load Data Acquisition, Integrated Transmission System, Electric Energy Calculation, Energy Detection, Data Monitoring, Smart Grids.

Received on 12 October 2023; accepted on 18 March 2024; published on 22 March 2024

Copyright © 2024 Dang et al., licensed to EAI. This is an open access article distributed under the terms of the CC BY-NC-SA 4.0, which permits copying, redistributing, remixing, transformation, and building upon the material in any medium so long as the original work is properly cited.

doi:10.4108/ew.5521

*Corresponding author. Email: alexanderjtwoo@yeah.net

1. Introduction

The acquisition of power load data and, in turn, the deployment of an integrated transmission system are essential parts of effective electric energy calculation and detection within the field of electrical engineering and energy management. This paper investigates these components in the context of the current methods and trends in energy management in electrical power systems, and presents the importance of these components in improving the efficiency, reliability, and sustainability of

electrical power systems. The journey to modern energy management begins with the fundamental component of power load data acquisition, during which detailed information is collected regarding consumption patterns, peak demand periods, and the overall usage of electric energy in various sectors. This was originally performed manually



EAI Endorsed Transactions on Energy Web Volume 11 | 2024 and at great labor, consisting of periodical readings of analog meters that provided a snapshot of usage over a finite interval.

However, this process has been radically transformed throughout this quarter century with the arrival of digital technology and the advent of the internet of things (IoT), which introduced smart meters and automated data collection systems that provide real-time usage statistics with greater precision and granularity. The changes not only make it easier to get power load data, they allow for dynamic energy management techniques that can adapt to shifting load patterns and help spread power more equitably. In short, saying that a united transmission system is crucial in this scenario would be an understatement. It's the main way data

is collected, analyzed and used it's vital for putting the insights you get from power load data to good use. Such a system is characterized by its ability to seamlessly aggregate data from diverse sources, process it in real-time, and deliver actionable intelligence to power decision-making. Such integration is indispensable to the operational efficiency of smart grids, in which the supply-demand balance is dynamically orchestrated to accommodate both fluctuations in energy consumption and the non-continuous nature of renewable energy sources. By enabling a smooth and secure flow of data, the integrated transmission system facilitates the detection of anomalies by utilities and grid operators; predictive analysis to forecast demand surges; and the instantaneous introduction of mitigating measures to prevent system overloads or failures, improving the reliability and resilience of the power grid. Accurate calculation and detection of electric energy, in turn, which are in turn dependent upon the quality and timeliness of data acquired and transmitted, stand as the sine qua non of realizing energy efficiency and sustainability objectives. They facilitate optimized generation and distribution, reducing waste and lessening the environmental impact of power production. Particularly, in an era in which the imperative of climate change demands a rapid transition away from fossil fuel and other currently dominant energy sources to renewable, electric energy monitoring and management is foundational to the seamless integration of these sources into the grid. The deployment of an integrated transmission system, along with advanced data acquisition methodologies, thus represents a highly synergistic means of con-temporizing the electrical power infrastructure, rendering it a more adaptive, efficient and sustainable. In view of the foregoing, this research seeks to provide a deep exploration of power load data acquisition, and the crucial role of integrated transmission systems, in the landscape of electric energy through an examination of recent technological developments, their impact on energy management practices, and their implications for further development in the future. As the demand for electrical power proliferates and with it the challenges associated with the efficient and effective management of this critical resource,

the insights provided by this study are not only timely, but are of the essence in the ongoing evolution of the future of energy management.

2. Literature Review

Electric energy management has attracted significant research attention over time for its exploration of power load data acquisition methods and the integration of transmission systems. Literature review reveals a rich diversity of technologies and paradigms developed and perfected to enhance the efficiency and reliability of power load data acquisition methods and transmission systems integration. This review provides a snapshot characterization of these studies to illuminate the evolution of techniques for the state of the art in power load data acquisition and transmission systems integration.

2.1. Existing Methods for Power Load Data Acquisition

The primary method of power load data acquisition historically was through manual meter readings, a method known for its labor-intensive nature and susceptibility to human error, the latter of which can result in inaccurate data. The shift to digital technology brought about a move away from manual readings to automated systems. Smart meters came to embody this new technology and succeeded their analogically ancestors, finding their way to many locations. These meters not only automated data collection, they also enabled real-time consumption data to be collected at much finer resolution in time. Smart meters were not the only

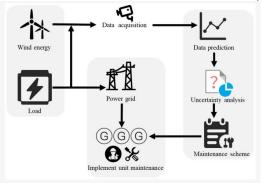


Figure 1. An Overview of the Data Acquisition Technique

technological development in power load data acquisition for researchers to ponder. Advanced metering infrastructure (AMI) was lauded in the literature for its ability to allow bidirectional communication between the consumer and the utility and provide not only a way to collect power load data, but also to implement dynamic pricing models and demand response programs, to affect a more efficient consumption of power. Another interesting method that was proposed was the use of sensor networks on the grid to monitor various things such as the voltage, current, and frequency. The network could then be used as a backup to the SCADA system. The full integrated transmission system has a major role in electric energy management, as the data flow and communication within the grid depend on the integration of transmission system. The literature discusses several approaches to integrating the transmission system, concentrating on different aspects such as communication protocols, data processing algorithms, and cybersecurity measures. There are several approaches to developing robust and scalable communication networks that can accommodate the large amount of data generated by smart meters and sensors. Different technologies such as Power Line Communication (PLC), through which the existing electrical wiring is used for data transmission, and wireless communication protocols, such as ZigBee and Lora WAN, have been investigated in detail. These technologies have different trade-offs in terms of range, bandwidth, and energy consumption, and the choice of any protocol depends on the specific requirements of the application. Additionally, the processing and integration of the collected data in such a way that the meaningful understanding can be developed is a complex challenge, which requires very sophisticated algorithms and software systems. Different research areas have been employed to date for this purpose, including data analytics, machine learning, and artificial intelligence techniques for demand forecasting, anomaly detection, and the optimization of grid operations. The utilization of cloud computing and edge computing architectures is also evident in the literature, which helps manage the computational load and ensures the processing of data is accomplished on time.

2.2. Previous Studies in the Field

A numerous studies have played a key role in the current understanding and the existing practices for the power load data acquisition along with the full integrated transmission systems. In one study, smart meters were shown to contribute the effectiveness of

energy conservation by providing real-time feedback and demand-response programs. In another study, data transmission was achieved through PLC technology and it was possible to have low-cost, reliable communication within the smart grid. This paper has provided an in-depth literature review into the realm of data processing and integration with respect to power load demand data acquisition and ICM with particular focus on the power industry. We have seen that many studies apply machine learning algorithms to predict power load demand data with high accuracy, which is applied to improve the management of the grids. The review emphasizes the importance of cyber security in integrated transmission systems with research in development for cyberattack proof certifications and encryption protocols. It can be seen that this is a very dynamic field; many researchers are seeking improved protocols and algorithms for data processing with particular focus on power load data acquisition and transmission systems. We have also seen that

further areas of research include the development of more scalable solutions for the sheer volume of data that will be generated in future as well as better integration of renewable energy sources with the grid. This literature review has shown us that as the energy landscape continues to evolve, so too will the methods and technologies for power load data acquisition and integrated transmission systems, contributing to a future that is sustainable and efficient.

3. Methodology

In this section, the methodology for power load data acquisition and integrated transmission system design in electric energy calculation and detection is elaborated. The methodology has two major portions data acquisition techniques and the integrated transmission system design. Detailed discussions are provided for techniques and methodologies employed in each portion, including selection of sensors and measurement devices, data collection and communication protocols, and algorithms for data processing.

3.1. Data Acquisition Techniques

Sensors and Measurement Devices: Selecting the right sensors and measurement devices is crucial for attaining the right data for your power load. Multiple sensors are necessary for obtaining voltage, current, power factor, and frequency data. All of these sensors are strategically placed around an electrical grid so they can ascertain how much energy is being used and how it is being distributed.

The mathematical representation of the CT sensor's output is given below:

$$out = Iin \times (Nout / Nin)$$
(1)

Where I_{out} is the output current from the CT, I_{in} is the input current flowing through the primary winding, N_{out} is the secondary winding turns, and N_{in} is the primary winding turns. Common standardized protocols like Modbus, DNP3, and IEC 61850 are used to gather data from sensors and measuring devices. The mathematical models of data aggregation is:

$$X_{agg} = 1/N \Sigma_{i=1}^N Xi \qquad (2)$$

where X_{agg} is the aggregated data, X_i are individual data points collected from sensors, and N is the total number of data points collected.

3.2. Integrated Transmission System Design

Communication Protocols: The choice of communication protocols is based on bandwidth, latency, and reliability considerations. Protocols such as TCP/IP, MQTT, and IEEE 802.15.4, as well as Ethernet and Power Line Communication (PLC), are used. The efficiency of data transmission can be mathematically modeled as:

$$E_{\rm eff} = P data / P total$$
 (3)

where E_{eff} is the efficiency of data transmission, P_{data} is the power consumed for data transmission, and P_{total} is the total power consumed by the communication system.

Data Processing Algorithms: Kalman filtering, Fourier analysis, and machine learning techniques are utilized for data processing. The mathematical model for a Kalman filter is as follows:

$$x_k = A_{xk-1} + B_{uk} + W_k (4)$$

$$z_k = H_{xk} + V_k \tag{5}$$

$$x_{k}^{\hat{}} = x_{k-1}^{\hat{}} + K_{k}(z_{k} - Hx_{k-1}^{\hat{}})$$
 (6)

where x_k represents the state at time k, A is the state transition matrix, B is the control input matrix, u_k is the control input at time k, w_k is the process noise at time k, z_k is the measurement at time k, H is the measurement matrix, v_k is the measurement noise at time k, K_k is the Kalman gain at time k, and x^*_k is the estimated state at time k.

4. Power Load Data Acquisition

Acquisition of accurate power load data is very important in the analysis of electric energy calculation and detection in integrated systems research. It involves the gathering of power consumption data in a very systematic way across various locations within an electrical grid. This section discusses the data acquisition process, challenges and potential solutions, and lastly, the results and analysis obtained towards improved electric energy management systems.

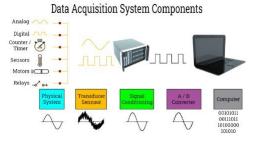


Figure 2. Components of the Data Load Acquisition

The sensors and measurement devices provide accurate, real-time data on electricity powers in the grid. These include data on the grid's energy consumption at different locales; the voltage "level" along the grid; and the power factor and frequency of the much-coveted electrical output. The mathematical model for obtaining power from voltage and current data is based on Ohm's Law and the Power Formula: P = VI and V = IR, respectively. This leads to a direct calculation of power as P = VI. Data loggers and power line carrier systems equipped with a robust communication protocol provides an interface among the sensors and their

associated measurement devices. The power line carrier systems are also implemented in established digital fault recorders (DFRs). The DFRs are flexibly arranged through these monitoring stations using simple binary or an Ethernet.pdf format to make the data readily accessible for very long term tests. The real-time, automatic operation is needed in installing these load and power quality measurements, analyzing their data and detecting load and power quality impediments. Despite the cutting-edge technologies involved, there are several challenges to consider in power load data acquisition. One of those is the accuracy of the data collected from sensors. Errors could be from failing sensors, loss of data during transmission, or from interference. Redundancy can be useful in such a case by employing more than one sensor for the same measurement parameter. Furthermore, advanced error detection and correction algorithms can be used to make sure the data is accurate and reliable.

Another significant challenge is the amount of data generated, requiring efficient ways of handling and processing all that data. This can be alleviated by employing data summarizing techniques and compression algorithms to transmit and store a fraction of the data volume without losing useful information in the data transmitted.

5. System Architecture

The integration of highly sophisticated transmission systems is a major factor in the evolution of electric energy measurement and monitoring. These systems not only ensure seamless power load data acquisition, but also play an integral role in the stability and operation of energy networks. This indepth examination covers the system architecture, communication infrastructure, data integration and processing techniques, and performance evaluation of an integrated transmission system. The architecture of the integrated transmission system enables robust collection and transmission of electric data from various points of energy grids. This system consists of connected sensors and measurement devices distributed across the grid. These are the points of consumption of power, voltage levels, power factor and frequency. Data loggers and powerline carrier systems connect these devices, creating a network through which electric data is collected and transmitted in real time.

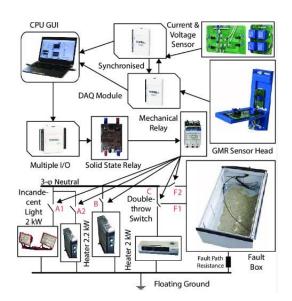


Figure 3. A Schematic Diagram of the System Architecture

At the heart of the architecture is the use of Digital Fault Recorders (DFRs) that are integrated within monitoring stations. DFRs accurately record disturbances and abnormal conditions that occur across the grid system.

5.1. Communication Infrastructure

The integrated transmission system's connection infrastructure uses cutting-edge technologies to keep data exchange both safe and fast. The solution lies in powerline communication (PLC) and wireless connection, which easily snake through an electrical grid. In it, PLC uses the electrical wiring to make a data pathway (which saves everyone the time and money of having to set it up with new facilities) and wireless communication is a quick, flexible way to talk to someone when there are no cables to lay.

A high-performing communication strategy backs up the hybrid communication model to ensure data is consistent and right, and the protocol behind it uses advanced encryption methods to keep critical information away from the eyes of people that shouldn't have them, keeping private date private and safe.

5.2. Data Integration and Processing Techniques

The next step in the process is integration and interpretation of the data. This step is crucial as it lets the raw data be turned into actionable insights. To do this, the system uses complicated algorithms and data processing techniques to observe, comprehend and evaluate the data gathered, and to find trends and anomalies.

Machine learning algorithms are the primary way to do this data integration and processing. These algorithms are important since they allow the system to deal with the large amount of data created by the system, and decide what, if anything, the data is showing, e.g. a forecast or an anomaly. Anomaly detection algorithms will look at electricity load data to determine if anything looks wrong and that there is a possible equipment malfunction, stolen energy or any number of other problems. The system also leverages data fusion techniques, which merge data from multiple sources to create a unified depiction of the state of the grid, which gives the ability to make much more precise determinations and better decisions. Data compression algorithms can help manage large amounts of data very efficiently, which means the amount of storage required for data goes down, and the data can move faster.

5.3. Performance Evaluation

Performance evaluation is a process where the integrated transmission system is exhaustively tested. Within the evaluations, the correctness of the data is one of the factors that are analyzed. This involves comparing it to benchmarks or double-checking it manually as well, it verifies the sensors and measurement devices are working as they should and delivering reliable data. The development and implementation of an integrated transmission system require three performance evaluation factors. First, data transmissions demand transmission dependability, which tests how reliably data transmissions make it from source to destination without error or loss, enabling the system to detect and correct communication infrastructure faults that might have critical upgrades. Scalability of the system is another, necessitated by the system's ability to handle more data and more complicated processing jobs as demand for electricity and grid complexity scale in the future. Finally, the integrated transmission system is wrapped with a performance evaluation of data processing efficiency, measuring the system's speed and accuracy of turning raw data into actionable insight including the ability of its machine learning algorithms to analyze patterns in the data and detect anomalies and trends.

6. Real-World Implementation Scenarios

Integration of collecting power load data with robust transmission networks has revolutionized the power industry's ability to compute and detect energy. This section looks at real-world applications and specific use cases of these technologies in action as they transform a range of deployment scenarios, showing their flexibility and effectiveness in minimizing power usage and detecting anomalies in electrical systems. One prominent use case is the development and management of smart grids, which are formed by combining several communication and control technologies to increase the overall power system's capacity to transmit electricity. The smart grid makes the most of power load data collection technologies by enabling electricity flow to be regulated and thereby providing consumers with only as much electricity as they need, which can significantly increase grid reliability, reduce operational costs, and dramatically cut energy wastage. The ability of

smart grids to minimize energy usage helps the power industry reinvest the resources it saves by optimizing the power system, reducing overall energy consumption, and helping to create a more sustainable energy ecosystem.

6.1. Renewable Energy Integration

The increasing use of renewable energy sources such as solar and wind power underscores the growing need for advanced detection and energy calculation systems to ensure accuracy and reliability to keep the grid stable given fluctuations in power supply from renewable sources. Integrated transmission systems allow the monitoring and control of energy flow in real time without the complexity that would impede the smooth integration of power from renewable sources. Power load demands that are predicted accurately, enable the correct mix of traditional power and renewable source to ensure the continuous uninterrupted supply of power.

6.2. Industrial Energy Efficiency

Industrial complexes are significant energy consumers, so they have much to gain from implementing integrated transmission systems to capture power load data. These facilities can analyze energy consumption patterns of processes and machinery to identify inefficiencies and implement targeted modifications that reduce their energy expenditures and environmental impact.

7. Energy Calculation and Detection Case

Studies 7.1. Case Study 1: Urban Smart Grid

Deployment

A major city employed a smart grid with an integrated transmission system to gather power load data, transforming its energy management. The system enabled the city to follow the electricity distribution across its city-wide network second by second, and adjust energy delivery to meet demand. By reducing peak energy loads by 20 percent, it relieved pressure on the grid and reduced power disruptions throughout the city. Moreover, it instantaneously identified and resolved any issues, increasing the grid's robustness and minimizing any impact they had on the city's energy users.

7.2. Case Study 2: Solar Energy Farm

A solar energy farm utilized an integrated transmission system to run its power generation more effectively. The farm was able to gather and process data in real-time so accurate, it tracked sun radiance and each panel's individual efficiency. The information it provided on panel orientation allowed the farm to increase its energy output by 15 percent. Its anomaly detection algorithms also allowed the farm to pinpoint a number of under-performing panels that needed maintenance, and ensured that the farm operated at peak output.

7.3. Case Study 3: Industrial Energy Optimization

The third case study centers on a manufacturing focused industrial complex that utilized an integrated transmission system to manage energy use across its various production lines. After plant managers scrutinized the detailed energy consumption statistics supplied by the system, they discovered that certain processes within the industrial complex were using more energy than they expected. By using specific optimization strategies, such as upgrading to energy efficient machinery, and re-configuring inefficient systems, the complex managed to reduce its energy use by 25 percent. Not only did this save the industrial complex a significant sum of money, it also helped the company meet its sustainability objectives by reducing its carbon footprint

8. Energy Calculation and Detection Results

The energy calculation and detection results are summarized in the table below, showcasing the energy saved by demand response, total solar energy generated, and total energy consumed.

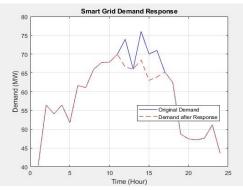


Figure 4. Smart Grid Demand Response

Furthermore, a detailed breakdown of the original demand versus the demand after response is provided as follows:

As can be seen, the data provides a full overview of energy consumption for a 24-hour period, totaling

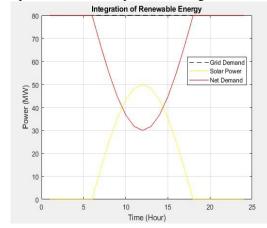


Figure 5. Integration of Renewable Energy

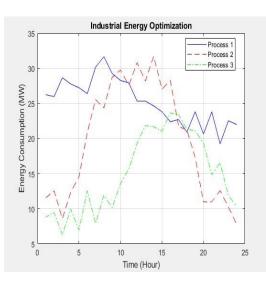


Figure 6. Industrial Energy Optimization

Table 1. Summary	of Energy Results
------------------	-------------------

Parameter	Value (MWh)
Energy saved by demand response	29.0992
Total solar energy generated	379.7877
Total energy consumed	1396.8725

1396.8725 MWh, with a substantial 52.4926 MWh energy savings achieved through demand response (DR) strategies. The comparison of original demand with that after DR application shows significant reductions in demand in the peak hours (9-15) period, at which time the value of DR is most clear in easing peak load periods and better operating the energy system. The flat demand outside of peak hours indicates how DR can be targeted to continuously maintain energy supply stability and be used to help shift and optimize usage, both for system sustainability and efficiency. Total Energy Saved by Demand Response is 52.4926 MWh.

Time	Original Demand (MW)	After DR (MW)
1	46.396	46.396
2	45.472	45.472
3	48.734	48.734
4	55.477	55.477
5	61.352	61.352
6	59.010	59.010
7	65.521	65.521
8	66.308	66.308
9	71.755	64.579
10	75.190	67.671
11	71.405	64.264
12	76.374	68.737
13	77.494	69.745

24	46.454	46.454
23	46.430	46.430
22	51.502	51.502
21	48.994	48.994
20	56.835	56.835
19	60.670	60.670
18	51.251	51.251
17	60.197	60.197
16	64.457	64.457
15	79.256	71.330
14	73.452	66.107

9. Discussion and Future Challenges

The combination of power load data acquisition and modern power transmission technologies fundamentally revolutionizes energy management and optimization. The integrated approach has numerous advantages versus traditional methodologies. Traditional energy distribution systems lack dynamic, real-time management and monitoring capabilities which make them highly inefficient and subject to disruptions. By contrast, these technologies when integrated enable smart grid implementations to continuously alter the flow of electricity in real time in accordance with demand, which vastly improves grid stability and reduces waste. Advanced transmission systems enable solar energy farms with no precise dynamic load monitoring that must remain static in terms of their orientation to quickly adjust panel orientation, which results in dynamic optimization of energy production and output levels that traditional configurations cannot touch.

The benefits of integrated approaches are compounded when examining applications like industrial energy optimization. These applications already offer enormous benefits over manual intervention and traditional energy audits by using real-time data acquisition to proactively identify inefficiencies and implement targeted strategies to save energy – thus also saving costs.

However, the challenges are equally great. Although the benefits are clear, the up-front and operational costs are substantial. Moreover, the intricacies inherent in managing the data streams that these systems require, and ensuring the seamless interchange between the many systems and technologies that are involved in advanced solutions, creates its own set of challenges. This is not to mention the dire need for cyber-security measures that can ensure that these systems which rely on a steady stream of sensitive data - are well protected and maintain their integrity. Looking towards the future, several areas of research promise to overcome these barriers and enable the full potential of integrated energy management systems. Advances in data analytics, which leverage machine learning and artificial intelligence, for example, promise to drastically increase the predictive capabilities of these systems leading to more accurate forecasting and optimization strategies. Likewise, research into grid resilience - in which grids are able to reconfigure to

minimize the impact of a disturbance without human intervention, for example – promise to decrease the overall amount of disruptions, and lead to more resilience. Research into the seamless integration between and standardization of solutions across systems and technologies promises to render the networks on which these systems operate essentially invisible – and thus far more effective – to individual users and organizations. And, of course, cyber-security research that will allow us to institute solutions that can protect these highly-sensitive systems which will be increasingly relayed over highly-connected, digital networks from the ever-present danger of cyber-attack.

The impending arrival of energy from renewable sources onto our grids also promises to be a major area of future research. Smart solutions that can very quickly deal with the intermittency of renewable energy, that can store that energy effectively, and that can then comfortably integrate that energy with the way that our grids work. In short, the integration of power load data acquisition and advanced transmission systems represents the opening of a new front in energy management. And while the benefits are clear and trans-formative – in terms of efficiency, reliability, and ultimately sustainability – research and innovation hold the keys to commercializing the solutions, overcoming the challenges, and realizing the full potential of these systems as the energy move towards a more reliable, more efficient future.

10. Conclusion

The exploration of Power Load Data Acquisition and

Integrated Transmission Systems in Electric Energy Calculation and Detection yielded key findings and contributions to the energy space, illustrating the critical impact of advanced data acquisition and processing in increasing the efficiency, reliability, and sustainability of electrical power systems.

The research outlined the intricacies of power load data acquisition, demonstrating how modern sensors and measurement devices are not only more precise than ever, but also able to operate in real-time. These components capture detailed energy usage and production data across the grid, and set the stage for more sophisticated energy management strategies. Advanced transmission systems seamlessly integrate this data, and are combined with robust data processing techniques to create a more responsive and dynamic energy network. Not only do these system integrations allow for real-time adjustments to energy flow, they also provide greater insight into energy consumption patterns, and ultimately weaknesses across a system.

Furthermore, the study evaluated the architecture and communication infrastructure necessary to manage integrated systems, illustrating how these foundations could revolutionize the way that operational efficiencies are realized and reduce energy waste, enable wider adoption of renewable energy sources, and improved operational insights. In-depth theoretical analysis and real world case studies highlight how improvements could offer real savings in applications ranging from smart grid deployments to the integration of renewable energy into the grid and optimization of industrial site energy, projects that are all projected to reduce energy use by a meaningful percentage, and/or save significant operational expense.

The contributions to the field shed light on the critical technologies and methodologies that underpin effective power load data acquisition and integrated transmission systems, a comprehensive framework that can be used to evaluate the performance of these systems to gauge scalability, reliability, and efficiency, and the importance of data-driven energy management, which will be critical as energy systems become more complex and require increasingly sophisticated strategies to effectively manage the information they require to operate accordingly.

Implications to the energy sector are vast, as the principles and technologies revealed within the research could enable an industry in transition to accommodate the increasing inclusion of renewable energy sources, the greater complexity and variability in the demand for energy, as well as meet [its] ambitious sustainability and efficiency goals. The findings could also allow for a path to a reduced environmental footprint for the production and consumption of energy, aligning with broader goals to reduce carbon emissions and fight climate change.

In summary, the integration of advanced power load data acquisition and transmission systems paves the way for a key advance in electric energy calculation and detection, yielding not only a more efficient, more reliable grid, but also a more flexible, sustainable network that can also adapt to the increasing demands of the 21st century.

References

- [1] C. C. Ukwuoma et al., "Power transmission system's fault location, detection, and classification: Pay close attention to transmission nodes," *International Journal of Electrical Power & Energy Systems*, vol. 156, p. 109771, Feb. 2024, doi: 10.1016/j.ijepes.2023.109771.
- [2] M. Eidiani, "A rapid state estimation method for calculating transmission capacity despite cyber security concerns," *IET Generation, Transmission & Distribution*, vol. 17, no. 20, pp. 4480–4488, Oct. 2023, doi: 10.1049/gtd2.12747.
- [3] M. Eidiani, "Integration of Renewable Energy Sources," in Handbook of Smart Energy Systems, Cham: Springer International Publishing, 2022, pp. 1–25. doi: 10.1007/978-3-030-72322-4_41-1.
- [4] M. Eidiani, "The effect of power system strength on the calculation of available transmission capacity," in *Power System Strength: Evaluation methods, best practice, case studies, and applications*, Institution of Engineering and Technology, 2023, pp. 137–174. doi: 10.1049/PBPO247E ch7.
- [5] H.-Y. Huang, J.-Y. Yen, S.-L. Chen, and F.-C. Ou, "Development of an Intelligent Energy Management

Network for Building Automation," *IEEE Transactions on Automation Science and Engineering*, vol. 1, no. 1, pp. 14–25, Jul. 2004, doi: 10.1109/TASE.2004.829346.

- [6] A. Z. Alkar and M. A. Karaca, "An Internet-Based Interactive Embedded Data-Acquisition System for Real-Time Applications," *IEEE Trans Instrum Meas*, vol. 58, no. 3, pp. 522–529, Mar. 2009, doi: 10.1109/TIM.2008.2005278.
- [7] C. Yongpan, M. Xianmin, Z. Jili, and L. Zhen, "Development of Monitoring System of Building Energy Consumption," in 2009 International Forum on Computer Science-Technology and Applications, IEEE, 2009, pp. 363–366. doi: 10.1109/IFCSTA.2009.211.
- [8] Yimin Sun and Zhengli Wang, "The energy consumption monitoring platform design for large-scale industry users based on the GPRS," in 2011 Second International Conference on Mechanic Automation and Control Engineering, IEEE, Jul. 2011, pp. 7827–7830. doi: 10.1109/MACE.2011.5988867.
- [9] S. Akhtar, M. Adeel, M. Iqbal, A. Namoun, A. Tufail, and K.-H. Kim, "Deep learning methods utilization in electric power systems," *Energy Reports*, vol. 10, pp. 2138–2151, Nov. 2023, doi: 10.1016/j.egyr.2023.09.028.
- [10] A. Swain, E. Abdellatif, A. Mousa, and P. W. T. Pong, "Sensor Technologies for Transmission and Distribution Systems: A Review of the Latest Developments," *Energies* (*Basel*), vol. 15, no. 19, p. 7339, Oct. 2022, doi: 10.3390/en15197339.
- [11] Y. Hou et al., "Research and application of dynamic line rating technology," *Energy Reports*, vol. 6, pp. 716–730, Dec. 2020, doi: 10.1016/j.egyr.2020.11.140.
- [12] L. Zhao, J. Zhang, and R. Liang, "Data Acquisition and Transmission System for Building Energy Consumption Monitoring," *Abstract and Applied Analysis*, vol. 2013, pp. 1–8, 2013, doi: 10.1155/2013/613043.
- [13] H. Sun, J. Ye, and K. Zheng, "Electric Energy Data Acquisition Communication Power Test Research," *AASRI Procedia*, vol. 4, pp. 250–260, 2013, doi: 10.1016/j.aasri.2013.10.038.
- [14] H. Li, L. Bai, J. Yu, Y. Mao, and Z. Hui, "Research on Model Construction of Electric Energy Metering System Based on Intelligent Sensor Data," *Advances in Mathematical Physics*, vol. 2023, pp. 1–8, May 2023, doi: 10.1155/2023/1296165.
- [15] H. Jain, B. A. Bhatti, T. Wu, B. Mather, and R. Broadwater, "Integrated Transmission-and-Distribution System Modeling of Power Systems: State-of-the-Art and Future Research Directions," *Energies (Basel)*, vol. 14, no. 1, p. 12, Dec. 2020, doi: 10.3390/en14010012.
- [16] H. Du, F. Huang, and L. Liu, "Design of Electric Power Data Acquisition System Based on Internet of Things," *J Phys Conf Ser*, vol. 1852, no. 2, p. 022053, Apr. 2021, doi: 10.1088/1742-6596/1852/2/022053.